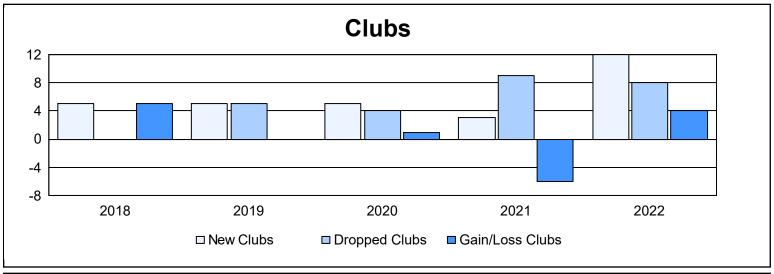
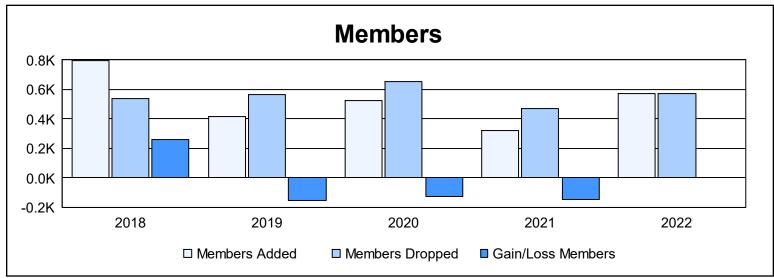
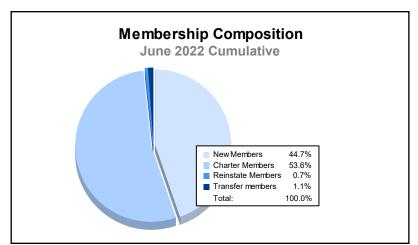
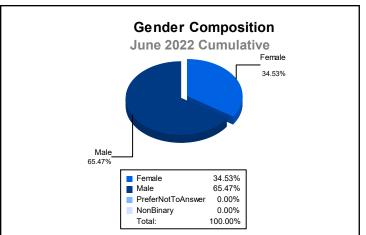
District 354 A As of June 2022 Cumulative

Year	New Clubs	Dropped Clubs	Gain/ Loss Clubs	New Members	Charter Members	Reinstate Members	Transfer Members	Total Member Added	Total Members Dropped	Gain/ Loss Members
2017-2018	5	0	5	572	207	16	0	795	538	257
2018-2019	5	5	0	272	121	20	2	415	567	-152
2019-2020	5	4	1	331	133	34	24	522	651	-129
2020-2021	3	9	-6	237	68	11	4	320	469	-149
2021-2022	12	8	4	255	306	4	6	571	569	2
Average	6	5	1	333	167	17	7	525	559	-34









MBR0065 Page 2 of 2 10/11/2022 7:46:10AM